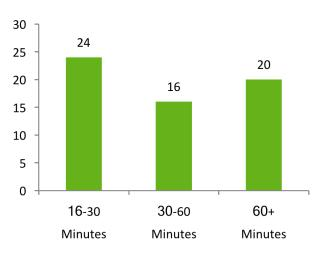
OHSU Library Monthly Statistics

March 2018

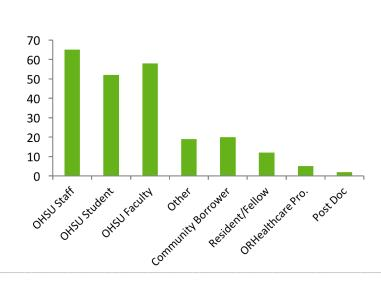
Question Complexity

Total # Questions: **342** (183, 15 min or less)



Question Source

Affiliation



Questions at a Glance

OHSU Departments Asking Highest % of Library Questions

21% Pediatrics

13% Medical Informatics & Clinical Epidemiology

10% Medicine

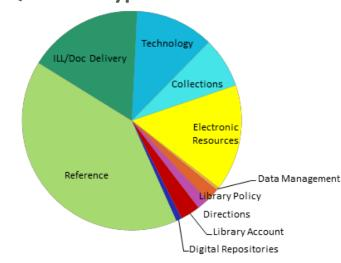
Academic Programs with Highest % of Library Questions

42% Medicine UME (MD Program)

27% Nursing

7% Physician Assistant

Question Type



Sample Question:

Detailed patron literacy and trauma-informed care question. –Answered by Marijane W.

Provided direction to guidelines for how ICD-10 codes are assigned to provide a diagnosis for a patient, define a condition, and assistance in understanding that CPT codes are then billed to insurance for reimbursement. –Answered by Andrew H.













Lending/Borrowing 955/322

Checkout
Book /Journal
338/192

Checkout Course Reserve

Lending/Borrowing
122/74

Gate Count
4.175

BICC After-Hours Gate Count LRC Gate Count

630 9,756